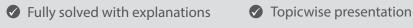


GATE 2021

Electronics Engineering



- Analysis of previous papers
- Thoroughly revised & updated





MADE EASY Publications

Corporate Office: 44-A/4, Kalu Sarai (Near Hauz Khas Metro Station), New Delhi-110016 E-mail: infomep@madeeasy.in Contact: 011-45124660, 8860378007

Visit us at: www.madeeasypublications.org

GATE - 2021 : Electronics Engineering Topicwise Previous GATE Solved Papers (1987-2020)

© Copyright MADE EASY Publications.

All rights are reserved. No part of this publication may be reproduced, stored in or introduced into a retrieval system, or transmitted in any form or by any means (electronic, mechanical, photocopying, recording or otherwise), without the prior written permission of the above mentioned publisher of this book.

1st Edition	•	2007
	·	2007
2nd Edition	:	2008
3rd Edition	:	2009
4th Edition	:	2010
5th Edition	:	2011
6th Edition	:	2012
7th Edition	:	2013
8th Edition	:	2014
9th Edition	:	2015
10th Edition	:	2016
11th Edition	:	2017
12th Edition	:	2018
13th Edition	:	2019
14th Edition	:	2020

MADE EASY PUBLICATIONS has taken due care in collecting the data and providing the solutions, before publishing this book. Inspite of this, if any inaccuracy or printing error occurs then MADE EASY PUBLICATIONS owes no responsibility. We will be grateful if you could point out any such error. Your suggestions will be appreciated.

Preface

Over the period of time the GATE examination has become more challenging due to increasing number of candidates. Though every candidate has ability to succeed but competitive environment, in-depth knowledge, quality guidance and good source of study is required to achieve high level goals.



B. Singh (Ex. IES)

The new edition of **GATE 2021 Solved Papers : Electronics Engineering** has been fully revised, updated and edited. The whole book has been divided into topicwise sections.

At the beginning of each subject, analysis of previous papers are given to improve the understanding of subject.

I have true desire to serve student community by way of providing good source of study and quality guidance. I hope this book will be proved an important tool to succeed in GATE examination. Any suggestions from the readers for the improvement of this book are most welcome.

B. Singh (Ex. IES) Chairman and Managing Director MADE EASY Group



SI.	Unit		Pag	ges
1.	Network Theory		1 -	79
2.	Electromagnetics	8	0 - 1	49
3.	Control Systems	15	0 - 2	28
4.	Electronic Devices and Circuits	22	9 - 2	80
5.	Analog Circuits	28	1 - 3	75
6.	Digital Circuits	37	6 - 4	42
7.	Microprocessors	44	3 - 4	60
8.	Signals and Systems	46	1 - 5	35
9.	Communication Systems	53	6 - 6	16
10.	Engineering Mathematics	61	7 - 6	77
11.	General Ability	67	8 - 7	20

Unit **VIII**

Signals and Systems

Contents

SI.	Topic	Page No.
1.	Basics of Signals and Systems	
2.	LTI Systems Continuous and Discrete (Time Domain)	469
3.	Fourier Series	475
4.	Fourier Transforms , Frequency Response and Correlation	480
5.	Laplace Transform	491
6.	Z-Transform	505
7.	DTFS, DTFT and DFT	518
8.	Sampling	528
9.	Digital Filters	534



Signals and Systems

1 Mark

Ques.

2 Mark

Ques.

Total Marks

Syllabus : Continuous-time signals: Fourier series and Fourier transform representations, sampling theorem and applications; Discrete-time signals: discrete-time Fourier transform (DTFT), DFT, FFT, Z-transform, interpolation of discrete-time signals; LTI systems: definition and properties, causality, stability, impulse response, convolution, poles and zeros, parallel and cascade structure, frequency response, group delay, phase delay, digital filter design techniques.

Exam Year	1 Mark Ques.	2 Marks Ques.	Total Marks	Exam Year
1987	_	2	4	2008
1988	_	6	12	2009
1989	_	_	_	2010
1990	_	4	8	2011
1991	_	3	6	2012
1992	_	3	6	2013
1993	_	3	6	2014 Set-1
1994	4	_	4	2014 Set-2
1995	5	1	7	2014 Set-3
1996	2	2	6	2014 Set-4
1997	2	2	6	2015 Set-1
1998	12	_	12	2015 Set-2
1999	4	2	8	2015 Set-3
2000	3	3	9	2016 Set-1
2001	4	1	6	2016 Set-2
2002	4	2	8	2016 Set-3
2003	4	4	12	2017 Set-1
2004	3	6	15	2017 Set-2
2005	6	6	18	2018
2006	3	3	9	2019
2007	1	4	9	2020

Analysis of Previous GATE Papers

1

Basics of Signals and Systems

- **1.1** An excitation is applied to a system at t = T and its response is zero for $-\infty < t < T$. Such a system is a
 - (a) non-causal system (b) stable system
 - (c) causal system (d) unstable system

[1991 : 2 Marks]

- **1.2** Which of the following signals is/are periodic?
 - (a) $s(t) = \cos 2t + \cos 3t + \cos 5t$
 - (b) $s(t) = \exp(j8 \pi t)$
 - (c) $s(t) = \exp(-7t)\sin 10\pi t$
 - (d) $s(t) = \cos 2t \cos 4t$

[1992 : 2 Marks]

- **1.3** A system with an input x(t) and output y(t) is described by the relation: y(t) = tx(t). This system is (a) linear and time-invariant
 - (b) linear and time varying
 - (c) non-linear & time-invariant
 - (d) non-linear and time-varying
 - ar and time-varying

[2000 : 1 Mark]

1.4 Let $\delta(t)$ denote the delta function. The value of

the integral
$$\int_{-\infty}^{\infty} \delta(t) \cos\left(\frac{3t}{2}\right) dt$$
 is
(a) 1 (b) -1
(c) 0 (d) $\frac{\pi}{2}$

[2001 : 1 Mark]

1.5 If a signal f(t) has energy *E*, the energy of the signal f(2t) is equal to

(a) *E* (b)
$$\frac{E}{2}$$

(c) 2*E* (d) 4*E*

[2001 : 1 Mark]

1.6 Let *P* be linearity, *Q* be time-invariance, *R* be causality and *S* be stability. A discrete-time system has the input-output relationship,

$$y(n) = \begin{cases} x(n) & n \ge 1 \\ 0, & n = 0 \\ x(n+1), & n \le -1 \end{cases}$$

where x(n) is the input and y(n) is the output. The above system has the properties

- (a) P, S but not Q, R
- (b) P, Q, S but not R
- (c) P, Q, R, S
- (d) *Q*, *R*, *S* but not *P*
- **1.7** Consider the sequence

$$x[n] = \begin{bmatrix} -4 - j5, \ 1 + j2, \ 4 \end{bmatrix}$$

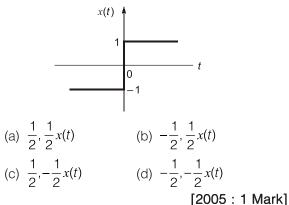
The conjugate antisymmetric part of the sequence is

- (a) $\left[-4 j2.5, j2, 4 j2.5\right]$
- (b) [-*j*2.5, 1, *j*2.5]
- (c) [-*j*5, *j*2, 0] (d) [-4, 1, 4]

[2004 : 2 Marks]

[2003 : 2 Marks]

1.8 The function x(t) is shown in the figure. Even and odd parts of a unit-step function u(t) are respectively,



1.9 The power in the signal

$$s(t) = 8\cos\left(20\pi t - \frac{\pi}{2}\right) + 4\sin(15\pi t) \text{ is}$$

(a) 40 (b) 41
(c) 42 (d) 82 **[2005 : 1 Mark]**

1.10 The Dirac delta function $\delta(t)$ is defined as

(a)
$$\delta(t) = \begin{cases} 1 & t = 0 \\ 0 & \text{otherwise} \end{cases}$$

(b) $\delta(t) = \begin{cases} \infty & t = 0 \\ 0 & \text{otherwise} \end{cases}$

(d)
$$\delta(t) = \begin{cases} \infty & t = 0 \\ 0 & \text{otherwise} \end{cases}$$
 and $\int_{-\infty}^{\infty} \delta(t) dt = 1$

[2006 : 1 Mark]

1.11 A system with input x[n] and output y[n] is given

as $y[n] = \left(\sin\frac{5}{6}\pi n\right)x(n)$.

The system is

(a) linear, stable and invertible

- (b) non-linear, stable and non-invertible
- (c) linear, stable and non-invertible
- (d) linear, unstable and invertible

[2006 : 2 Marks]

- 1.12 A Hilbert transformer is a
 - (a) non-linear system
 - (b) non-causal system

(d) low-pass system

- (c) time-varying system
- [2007 : 2 Marks]
- **1.13** The input and output of a continuous time system are respectively denoted by x(t) and y(t). Which of the following descriptions corresponds to a casual system?

(a)
$$y(t) = x(t-2) + x(t+4)$$

(b)
$$y(t) = (t-4) x(t+1)$$

- (c) y(t) = (t + 4) x(t 1)
- (d) y(t) = (t + 5) x(t + 5) [2008 : 1 Mark]
- **1.14** Let x(t) be the input and y(t) be the output of a continuous time system. Match the system properties P_1 , P_2 and P_3 with system relations R_1 , $P_2 = R_1 P_2$

$R_2, R_3, R_4.$ Properties

 $P_{1}: \text{Linear but NOT time-invariant} \\ P_{2}: \text{Time-invariant but NOT linear} \\ P_{3}: \text{Linear and time-invariant} \\ \hline \textbf{Relations} \\ R_{1}: y(t) = t^{2}x(t) \\ R_{2}: y(t) = tlx(t)l \\ R_{3}: y(t) = lx(t)l \\ R_{4}: y(t) = x(t-5) \\ (a) (P_{1}, R_{1}), (P_{2}, R_{3}), (P_{3}, R_{4}) \\ (b) (P_{1}, R_{2}), (P_{2}, R_{3}), (P_{3}, R_{4}) \\ (c) (P_{1}, R_{3}), (P_{2}, R_{1}), (P_{3}, R_{2}) \\ (d) (P_{1}, R_{1}), (P_{2}, R_{2}), (P_{3}, R_{3}) \\ \hline \textbf{[2008: 2 Marks]} \\ \hline \end{tabular}$

1.15 The input x(t) and output y(t) of a system are

related as $y(t) = \int_{-\infty}^{t} x(\tau) \cos(3\tau) d\tau$. The system is

- - (a) time-invariant and stable(b) stable and pattime invariant
 - (b) stable and not time-invariant
 - (c) time-invariant and not stable
 - (d) not time-invariant and not stable

[2012 : 2 Marks]

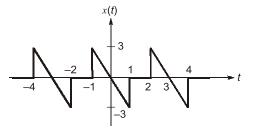
- **1.16** For a periodic signal
 - $v(t) = 30\sin 100t + 10\cos 300t + 6\sin(500t + \pi/4),$
 - the fundamental frequency in rad/s is
 - (a) 100 (b) 300
 - (c) 500 (d) 1500

[2013 : 1 Mark]

- **1.17** The impulse response of a continuous time system is given by $h(t) = \delta(t-1) + \delta(t-3)$. The value of the step response at t = 2 is
 - (a) 0 (b) 1
 - (c) 2 (d) 3

[2013 : 2 Marks]

- **1.18** A discrete-time signal $x[n] = sin(\pi^2 n)$, *n* being an integer, is
 - (a) periodic with period π
 - (b) periodic with period π^2
 - (c) periodic with period $\pi/2$
 - (d) not periodic [2014 : 1 Mark, Set-1]
- **1.19** The waveform of a periodic signal *x*(*t*) is shown in the figure.



A signal g(t) is defined by $g(t) = x\left(\frac{t-1}{2}\right)$. The average power of g(t) is _____. [2015 : 1 Mark, Set-1]

1.20 Two sequences $x_1[n]$ and $x_2[n]$ have the same energy. Suppose $x_1[n] = \alpha 0.5^n u[n]$, where α is a positive real number and u[n] is the unit step sequence. Assume

$$x_2[n] = \begin{cases} \sqrt{1.5} \text{ for } n = 0, 1\\ 0 \text{ otherwise} \end{cases}$$

Then the value of α is _____.

[2015 : 2 Marks, Set-3]

- **1.21** A continuous time function x(t) is periodic with period *T*. The function is sampled uniformly with a sampling period T_s . In which one of the following cases is the sampled signal periodic?
 - (a) $T = \sqrt{2}T_s$ (b) $T = 1.2T_s$
 - (c) Always (d) Never

[2016 : 1 Mark, Set-1]

1.22 Consider a single input single output discrete-time system with x[n] as input and y[n] as output, where the two are related as

$$y[n] = \begin{cases} n \mid x[n] \mid, & \text{for } 0 \le n \le 10\\ x[n] - x[n-1], & \text{otherwise.} \end{cases}$$

Which one of the following statements is true about the system?

- (a) It is causal and stable
- (b) It is causal but not stable
- (c) It is not causal but stable
- (d) It is neither causal nor stable

[2017 : 1 Mark, Set-1]

1.23 The input *x*(*t*) and the output *y*(*t*) of a continuous-time system are related as

$$y(t) = \int_{t-T}^{t} x(u) du$$

- The system is
- (a) linear and time-variant
- (b) linear and time-invariant
- (c) non-linear and time-variant
- (d) non-linear and time-invariant

[2017 : 1 Mark, Set-2]

1.24 Let the input be *u* and the output be *y* of a system, and the other parameters are real constants. Identify which among the following systems is not a linear system:

(a)
$$\frac{d^3y}{dt^3} + a_1\frac{d^2y}{dt^2} + a_2\frac{dy}{dt} + a_3y$$
$$= b_3u + b_2\frac{du}{dt} + b_1\frac{d^2u}{dt^2}$$
(with initial rest conditions)

- (b) $y(t) = \int_{0} e^{\alpha(t-\tau)} \beta U(\tau) d\tau$
- (c) $y = au + b, b \neq 0$

[2018 : 1 Mark]

1.25 Consider the signal

(d) *y* = *au*

$$f(t) = 1 + 2\cos(\pi t) + 3\sin\left(\frac{2\pi}{3}t\right) + 4\cos\left(\frac{\pi}{2}t + \frac{\pi}{4}\right),$$

where *t* is in seconds. Its fundamental time period, in seconds, is _____.

[2019 : 1 Mark]

GATE Previous Years Solved Papers : EC | MADE EASY

Ansv	wers	Basics of	f Signals	and S	ystem	s							
1.1	(c)	1.2	(a, b, d)	1.3	(b)	1.4	(a)	1.5	(b)	1.6	(a)	1.7	(a)
1.8	(a)	1.9	(a)	1.10	(d)	1.11	(C)	1.12	(b)	1.13	(C)	1.14	(a)
1.15	(d)	1.16	(a)	1.17	(b)	1.18	(d)	1.19	(2)	1.20	(1.5)	1.21	(b)
1.22	(a)	1.23	(b)	1.24	(C)	1.25	(12)						

Explanations Basics of Signals and Systems

1.1 (c)

For the given system if the response is zero prior to the application of the excitation. Then such a system is called causal system.

1.2 (a, b, d)

(a) s(t) is periodic as the ratio of any two frequencies = $\frac{p}{q}$ is rational

where p and q are integers.

- (b) s(t) is periodic with $\omega = 8\pi$
- (d) $2\cos A \cos B = \cos(A B) + \cos(A + B)$

 $s(t) = \frac{1}{2} \left[\cos 2t + \cos 6t \right]$

So, s(t) is periodic with fundamental frequency 2 rad/sec.

1.3 (b)

 $\begin{array}{rcl} ay_1(t) &=& atx_1(t)\\ ay_2(t) &=& atx_2(t)\\ a[y_1(t)+y_2(t)] &=& a[tx_1(t)+tx_2(t)]\\ \therefore & \text{System is linear.}\\ y(t-t_0) &=& (t-t_0) \, x(t-t_0)\\ & \text{Delay is introduced. So, time varying.} \end{array}$

1.4 (a)

1.5

$$\int_{-\infty}^{\infty} \delta(t) \cos\left(\frac{3t}{2}\right) dt = f(0) = \cos\left(\frac{3 \times 0}{2}\right) = \cos 0 = 1$$
(b)

$$E = \int_{-\infty}^{\infty} f(t)^2 dt$$

$$E' = \int_{-\infty}^{\infty} f(2t)^2 dt$$

$$= \int_{-\infty}^{\infty} f(p)^2 \frac{dp}{2} \left(2t = p; dt = \frac{dp}{2}\right)$$

$$E' = \frac{E}{2}$$

1.6 (a)

 $y(n - n_0) = x(n - n_0 + 1)$ (time varying) y(n) = x(n + 1) (depends on future) i.e. y(1) = x(2) (non causal) For bounded input, system has bounded output. So it is stable. $y(n) = x(n), n \ge 1$

$$y(n) = x(n), n \ge 1$$

= 0, n = 0
= x(n + 1), n \le -1

So, system is linear.

1.7 (a)

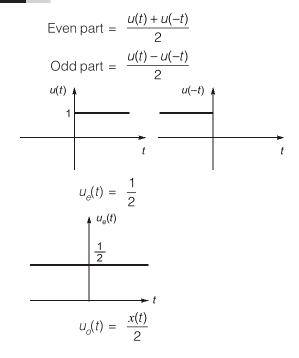
$$x(n) = \begin{bmatrix} -4 - j5, \ 1 + 2j, \ 4 \end{bmatrix}$$

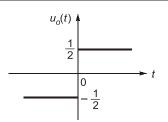
$$x^{*}(-n) = \begin{bmatrix} 4, \ 1 - 2j, \ -4 + j5 \end{bmatrix}$$

$$x_{CAS}(n) = \frac{x(n) - x^{*}(-n)}{2}$$

$$= \begin{bmatrix} -4 - 2.5j, \ 2j, \ 4 - 2.5j \end{bmatrix}$$

1.8 (a)



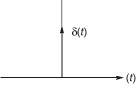


1.9 (a)

$$s(t) = 8\cos\left(\frac{\pi}{2} - 20\pi t\right) + 4\sin 15\pi t$$

= 8\sin20\pi t + 4\sin15\pi t
$$P = \frac{8^2}{2} + \frac{4^2}{2} = 32 + 8 = 40$$

1.10 (d)



1.11 (c)

$$y(n) = \left(\sin\frac{5}{6}\pi n\right)x(n)$$

Let $x(n) = \delta(n)$
 $\therefore \quad y(n) = \sin 0 = 0$ (bounded)
BIBO stable

1.12 (b)

The Hilbert transformer is characterised by the impulse response

$$h(t) = \frac{1}{\pi t} \quad t \in (-\infty, \infty)$$

$$h(t) \neq 0 \text{ for } t < 0$$

Thus, the Hilbert transformer is a non-causal system.

1.13 (c)

A system is casual if the output at any time depends only on values of the input at the present time and in the past.

1.15 (d)

$$y = \int_{-\infty}^{t} x(\tau) \cos(3\tau) d\tau$$
$$y(t - t_0) = \int_{-\infty}^{t - t_0} x(\tau) \cos(3\tau) d\tau$$
$$y'(t) \text{ for input } x(t - t_0) \text{ is}$$

$$y'(t) = \int_{-\infty}^{t} x(\tau - t_0) \cos 3\tau d\tau$$
$$y'(t) = \int_{-\infty}^{(t-t_0)} x(\tau) \cos 3(\tau + t_0) d\tau$$

 $y'(t) \neq y(t - t_0)$ so system is not time invariant for input $x(\tau) = \cos(3\tau)$ (bounded input)

$$y(t) = \int_{-\infty}^{t} \cos^2(3\tau) d\tau \to \infty \text{ as } t \to \infty$$

So, for bounded i/p, o/p is not bounded therefore system is not stable.

1.16 (a)

$$\begin{split} & \omega_1 \,=\, 100 \\ & \omega_2 \,=\, 300 \\ & \omega_3 \,=\, 500 \\ & \text{H.C.F. of} \, (\omega_1, \, \omega_2 \, \text{and} \, \omega_3) = \text{H.C.F.} \, (100, \, 300, \, 500) \\ & \omega \,=\, 100 \, \text{rad/sec.} \end{split}$$

1.17 (b)

Step response = Integration of impulse response.

$$\int_{-\infty}^{t} \delta(t-1) dt = u(t-1)$$

$$\int_{-\infty}^{t} \delta(t-3) dt = u(t-3)$$

$$\frac{1}{1-1}$$

$$\frac{1}{1-1}$$

$$\frac{1}{2}$$

$$\frac{1}{3}$$

$$t = 2$$

$$y(t) = 1$$

1.18 (d)

$$x[n] = \sin(\pi^2 n)$$
$$\omega_o = \pi^2$$
$$\therefore \quad N = \frac{2\pi}{\omega_o} \cdot m$$

where *m* is the smallest integer that converts $\frac{2\pi}{\omega_o}$ into a integer value.

$$\therefore \quad N = \frac{2\pi}{\pi^2} \cdot m = \frac{2}{\pi} \cdot m$$

So, there exists no such integer value of m which could make the N integer, so the system is not periodic.

1.19 (2)

$$x(t) = -3t, \quad -1 < t < 1$$

$$x\left(\frac{t-1}{2}\right) = -\frac{3}{2}(t-1) \qquad -1 < t < 3$$

and $T = 6$

Average power =
$$\frac{1}{6} \int_{-1}^{3} \left(-\frac{3}{2} (t-1) \right)^2 dt = 2$$

1.20 (1.5)

Energy of $x_1[n] = \sum_{n=-\infty}^{\infty} |x_1[n]|^2$ $= \sum_{n=0}^{\infty} \alpha^2 \left(\frac{1}{4}\right)^n = \alpha^2 \cdot \frac{1}{1 - \frac{1}{4}} = \alpha^2 \cdot \frac{4}{3}$ Energy of $x_2[n] = 1.5 + 1.5 = 3$ $\Rightarrow \qquad \alpha^2 \frac{4}{3} = 3$ $\Rightarrow \qquad \alpha^2 \frac{4}{3} = 3$ $\Rightarrow \qquad \alpha^2 = \frac{9}{4}$ $\Rightarrow \qquad \alpha = 1.5$

1.21 (b)

A signal is said to be periodic if $\frac{T}{T_s}$ is a rational number. Here, $T = 1.2 T_s$

$$\Rightarrow \frac{T}{T_s} = \frac{6}{5}$$
 Which is a rational number

1**.2**2 (a)

Since present output does not depend upon future values of input, the system is causal and also every bounded input produces bounded output, so it is stable.

1.23 (b)

Given that, $y(t) = \int_{t-T}^{t} x(u) du$

- Since the given system satisfies both homogeneity and additivity properties, the system is linear.
- Check for time invariance:

$$y(t - t_o) = \int_{t - t_o - T}^{t - t_o} x(u) du$$

• When the applied input is $x(t - t_o)$, $y_1(t) =$

$$\int_{t-T}^{t} x(u-t_o) du = \int_{t-t_o-T}^{t-t_o} x(\tau) d\tau$$

$$= y(t - t_o)$$

$$\Rightarrow$$
 System is time invariant

1.24 (c)

y = au + b, $b \neq 0$ is a non-linear system.

1.25 (12)

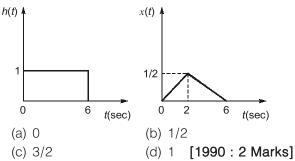
$$f(t) = 1 + 2\cos(\pi t) + 3\sin\left(\frac{2\pi}{3}t\right) + 4\cos\left(\frac{\pi}{2}t + \frac{\pi}{4}\right)$$
$$\omega_1 = \pi$$
$$\omega_2 = \frac{2\pi}{3}$$
$$\omega_3 = \frac{\pi}{2}$$
$$\omega_0 = \text{GCD}\left(\pi, \frac{2\pi}{3}, \frac{\pi}{2}\right) = \frac{\pi}{6}$$
Fundamental period,

 $N = \frac{2\pi}{\omega_0} = \frac{2\pi}{(\pi/6)} = 12$

468

LTI Systems Continuous and Discrete (Time Domain)

2.1 The impulse response and the excitation function of a linear time invariant causal system are shown in figure (a) and (b) respectively. The output of the system at *t* = 2 sec. is equal to



2.2 Let h(t) be the impulse response of a linear time invariant system. Then the response of the system for any input u(t) is

(a)
$$\int_{0}^{t} h(\tau)u(t-\tau)d\tau$$

(b)
$$\frac{d}{dt}\int_{0}^{t} h(\tau)u(t-\tau)d\tau$$

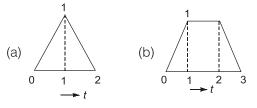
(c)
$$\int_{0}^{t} \left[\int_{0}^{t} h(\tau)u(t-\tau)d\tau\right]dt$$

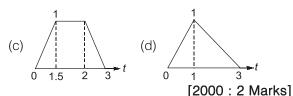
(d)
$$\int_{0}^{t} h^{2}(\tau)u(t-\tau)d\tau$$
 [1995 : 1 Mark]

2.3 The unit impulse response of a linear time invariant system is the unit step function u(t). For t > 0, the response of the system to an excitation $e^{-at} u(t)$, a > 0 will be

(a)
$$a e^{-at}$$
 (b) $(1/a) (1 - e^{-at})$
(c) $a(1 - e^{-at})$ (d) $1 - e^{-at}$
[1998 : 1 Mark]

2.4 Let u(t) be the step function. Which of the waveforms in the figure corresponds to the convolution of u(t)-u(t-1) with u(t)-u(t-2)?





2.5 The impulse response functions of four linear systems S_1, S_2, S_3, S_4 are given respectively by $h_1(t) = 1$ $h_2(t) = u(t)$

$$h_3(t) = \frac{u(t)}{t+1}$$
 $h_4(t) = e^{-3t}u(t)$

Where u(t) is the unit step function. Which of these systems is time invariant, causal, and stable?

(a) S_1 (b) S_2 (c) S_3 (d) S_4

[2001 : 2 Marks]

2.6 Convolution of x(t+5) with impulse function $\delta(t-7)$ is equal to

(a) <i>x</i> (<i>t</i> – 12)	(b) $x(t + 12)$
(c) $x(t-2)$	(d) $x(t + 2)$

[2002 : 1 Mark]

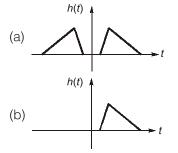
2.7 The impulse response *h*[*n*] of a linear time-invariant system is given by

h[n] = u[n + 3] + u[n - 2] - 2u[n - 7]where u[n] is the unit step sequence. The above system is

- (a) stable but not causal
- (b) stable and causal
- (c) causal but unstable
- (d) unstable and not causal

[2004 : 1 Mark]

2.8 Which of the following can be impulse response of a causal system?



$$Y(s) = \frac{1}{a} \left[\frac{1}{s} - \frac{1}{s+a} \right]$$

Taking inverse Laplace transform

$$y(t) = \frac{1}{a} \left[1 - e^{-at} \right]$$

2.4 (b)

$$u(t) - u(t-1) = \frac{1}{s} [1 - e^{-s}]$$
$$u(t) - u(t-2) = \frac{1}{s} [1 - e^{-2s}]$$

Convolution in time domain = Multiplication in s-domain

$$\Rightarrow \frac{1}{s^2} [1 - e^{-s}] [1 - e^{-2s}]$$

$$= \frac{1}{s^2} [1 - e^{-2s} - e^{-s} + e^{-3s}]$$

$$= tu(t) - (t-1) u(t-1) - (t-2) u(t-2) + (t-3) u(t-3)$$

$$= r(t) - r(t-1) - r(t-2) + r(t-3)$$

2.5 (d)

 $h_1(t) \neq 0$ for t < 0Therefore s₁ is non causal $h_2(t) = u(t) = 0$ for t < 0

$$\int_{-\infty}^{\infty} h_2(t) dt = \int_{-\infty}^{\infty} u(t) dt = \int_{0}^{\infty} dt = \infty$$

Therefore s₂ is unstable and causal

$$\begin{split} h_3(t) &= \frac{u(t)}{t+1} \\ \text{at} \quad t = -1 \\ h_3(t) &= \infty, \ h_3(t) = 0 \text{ for } t < 0 \\ \text{Therefore } s_3 \text{ is unstable and causal} \\ h_4(t) &= e^{-3t} u(t) \\ s_4 \text{ is time invariant, causal and stable.} \end{split}$$

2.6 (c)

$$\begin{aligned} x(t+5) * \delta(t-7) &= x(t+5-7) \\ &= x(t-2) \end{aligned}$$

2.7 (a)

$$\sum_{k=-\infty}^{\infty} h(k) = \sum_{k=-3}^{\infty} u(k+3) + \sum_{k=2}^{\infty} u(k-2)$$
$$-2\sum_{k=7}^{\infty} u(k-7)$$
$$= \sum_{k=-3}^{6} 1 + \sum_{k=2}^{6} 1$$

 $= 10 + 5 = 15 < \infty$

For bounded input, bounded output. So system is stable.

Response depends on future value of input signal i.e. u(n + 3). So, system is not causal.

2.8 (b)

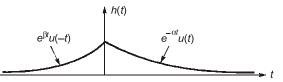
For a causal system h(t) = 0 for t < 0

2.9 (d)

$$h(t) = e^{\alpha t} u(t) + e^{\beta t} u(-t)$$

For the system to be stable, $\int_{-\infty}^{\infty} h(t) dt < \infty$

For the above condition, h(t) should be as shown below.



Therefore $\alpha < 0 \& \beta > 0$.

2.10 (d)

 $L_1 = 3, L_2 = 3$ \Rightarrow Number of samples in output = $L_1 + L_2 - 1 = 5$

$$y[n] = \sum_{k=-\infty}^{\infty} x[k] h[n-k]$$

$$y[2] = \sum_{k=-\infty}^{\infty} x[k] h[2-k]$$

$$\int_{-1}^{1} \int_{-2}^{1} \frac{x[k]}{k} + \int_{-1}^{1} \int_{-1}^{2} \frac{h[k]}{k} + \int_{-1}^{2}$$

2.11 (b)

 $h(n) = 2^n u(n-2)$ For causal system h(n) = 0 for n < 0. Hence given system is causal.